MONTHLY FACTSHEET AS OF 28/03/2024

Promotional document





Axiom Short Duration Bond Fund - Share Class HC EUR(v)

Sub-fund of the Luxembourg SICAV: Axiom Lux



1239.5

Assets Under Management

€ 414M

Risk and reward profile1 High Risk Typically higher rewards

SFDR



1.14% Asset manager Axiom Alternative Investments Legal structure Luxembourg SICAV: Axiom Lux Strategy inception date³ 08/14/2015 Sub-fund inception date³ Absorption the 01/11/2019 ISIN Code LU1876459725 M inimum subscription 1share Share class currency FUR M anagement fees 1% Entry charge 0%(2%max.) Exit charge 0%(2%max.) Performance fee None Type of share Accumulation Valuation frequency Daily Cut-off and settlement day

before 12.00 PM / 3 business days M ain risks Credit risk, counterparty risk, liquidity risk (for more information please refer to the

Fund's prospectus)

Investment objectives²

The objective of this Fund is to achieve, over a minimum 3-year investment horizon, a return net of management fees above the following benchmark: €STR capitalised⁴ +2%.

Historical performance

	Historical performance ⁶								
	2017	20	18	2019	2020	2021	20	022	2023
Axiom Short Duration - HC EUR(v)	3.01%	-1.2	25%	4.03%	2.26%	1.93%	-3.	62%	5.97%
€STR capitalised +2%	1.68%	1.7	0%	1.66%	1.59%	1.47%	2.0	00%	5.33%
	Annualized Performance ⁶			Cumulated Performance ⁶					
	3 years	5 years	Since inception	1 month	YTD	1 year	3 years	5 years	Since inception
Axiom Short Duration - HC EUR(v)	1.70%	2.15%	2.52%	1.14%	2.41%	9.09%	5.17%	11.24%	23.95%
€STR capitalised +2%	3.28%	2.61%	2.24%	0.44%	1.43%	5.71%	10.17%	13.73%	21.03%

Net of fees performance since inception (base 1000) 1 300 HC EUR 1239.5 1 250 • £STR +2% EURIBOR +2% 1 200 1210.3 1 100 1 000 504.79 C66.79 E65.73 Mr. 73 C6c.23 "196.78 Oct. 78 "196.73 Mr. 73 Mr. 50 Mr. 50 Mr. 50 Mr. 50 C65.50 Mr. 55 Mr. 55 Mr. 50 Mr. 50

Key metrics⁵

Number of position	194	Yield to Maturity (in EUR)	5.84%
Volatility 3 years	1.92%	Yield to Call (in EUR)	5.39%
Volatility 1 year	1.05%	Modified duration	1.65
Sharpe ratio 5 years	0.62	Credit sensitivity	2.22
Sharpe ratio 3 years	0.23	Average rating by issuers (WARF)	BBB+
Spread	225 bps	Average rating by instruments (WARF)	BBB-

Past performance is not indicative of future results

Source: Axiom Al | The STR +2% index replaced the EURIBOR+2% as of the 2nd of December 2021. | 1 Risk and reward profile represents the annual historical volatility of the sub-fund over a 5-year period. Historical data such as that used to calculate the synthetic indicator may not be a reliable indication of the Fund's future risk profile. The risk category associated with the Fund is not guaranteed and may change over time. The lowest risk category does not mean "risk free". The capital initially invested is not guaranteed | 2 There is no guarantee that the investment objective will be achieved or that there will be a return on investment | 3 Fund created as a FCP under French law on 07/23/2009 before being absorbed by the SICAV Axiom Lux under Luxembourg law on 01/25/2019 | 4 More information about the indexes: https://www.ecb.europa.eu/stats/financial_markets_and_interest_rates/euro_short-term_rate/html/index.en.html | 5 Yield to maturity, excluding cash, in all currencies. Yield to maturity is the rate of return on the portfolio assuming that the securities are not redeemed and held in perpetuity | 6 Net of fees performances





Monthly commentary



ADRIAN PATURLE

Economic data improved slightly, with both the European and US Citi economic surprise indices firmly in positive territory. Inflation data remains hard to read, but the case of a swift return to 2% in the US looks increasingly difficult to make. In Europe services and wages inflation remains high but is offset by declining energy and food prices as well as weak industrial goods inflation. Overall, the progress towards 2% inflation seems fragile and vulnerable to a pick-up in commodity and goods prices.

The market sentiment is clearly bullish with risk premiums tightening. The Senior Fin has dropped from 64 to 57 bps over the month close to its lowest point. The primary market remains active but less attractive: issuances are oversubscribed by far, with spreads converging towards secondary market prices. However, lesser-known but solid banks such as OLB, SaxoBank, or Volksbank are still issuing bonds with attractive coupons ranging between 5.5% and 8.5%.

True to its contrarian management process, the fund is more inclined to sell bonds offering lower spreads. High-duration issuances such as Macif 2033 or Coface 2033 have been sold. The Senior Fin coverage has also been doubled and now stands at 10% of the fund.

These examples do not constitute an investment recommendation



Portfolio management and research team



David BENAMOU Partner Chief Investment Officer



Jérôme LEGRAS Partner Reseach diretor



Antonio ROMAN Partner Portfolio Manager



Adrian
PATURLE
Partner
Portfolio
manager



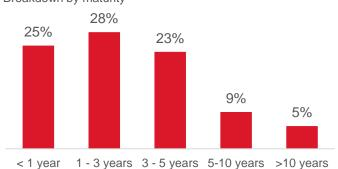
Paul GAGEY Portfolio Manager



Laura RAMIREZ ESG Analyst



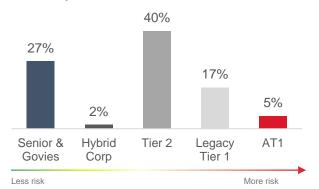




Top 5 issuers¹

CNP ASSURANCES	3,05%
OTP BANK NYRT	2,23%
UNICREDIT SPA	2,16%
STANDARD CHARTERED PLC	2,04%
SOGECAP SA	1,50%

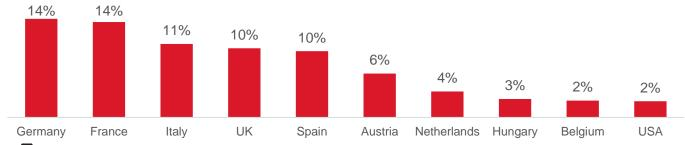
Breakdown by subordination¹



Breakdown by rating¹



Breakdown by country¹



Glossary
 0.0000

Debt subordination	The general principle is that when there is not enough money to pay all the debts, the subordinated debt will be paid after the other debts.
Tier 1	These securities do not have priority in the event of liquidation, they do not have a maturity date, their coupon is optional and cannot be accumulated. They are the riskiest debt securities and therefore offer some of the highest returns.
Legacy bonds	Hybrid debt that was eligible as regulatory capital under Basel 1 or Basel 2 and that is not eligible under Basel 3.
Contingent convertible (Coco)	Securities that can be converted into shares under certain circumstances, usually when a solvency ratio threshold has been crossed.

More information on our climate approach is available upon request.

This promotional document is a simplified presentation tool and does not constitute either a subscription offer or investment advice. This document may not be reproduced, distributed or communicated, in whole or in part, without the prior authorization of the management company. Access to the products and services presented may be subject to restrictions for certain persons or countries. The tax treatment depends on the situation of each individual. The DICI must be transmitted to the subscriber prior to each subscription. For complete information on the strategic orientations, the execution policy and all fees, please read the prospectus, the DICI and other regulatory information available on our website www.axiom-ai.com or free of charge on request from the registered office of the management company. Sub-fund of AXIOM LUX, an open-ended investment company with variable capital governed by the laws of The Duchy of Luxemburg and authorized by the financial regulator (the CSSF) as a UCITS. The prospectus for Switzerland, the Key Investor Information Document, the semi-annual and annual reports and other information can be obtained free of charge from the Swiss representative and the payment office of the fund: CACEIS (Switzerland) SA, SA, Route de Signy 35, CH-1260 Nyon. The payment service for Switzerland is CACEIS Bank, Montrouge, branch of Nyon/Suisse, Route de Signy 35, CH-1260 Nyon. CACEIS Germany acts as information agent on behalf of [ASDBF] in the Federal Republic of Germany (the "German Information Agent"). The German Information Agent has its registered office at the following address: CACEIS Bank S.A, Germany Branch, Lilienthalallee 36, 80939 Munich, Germany. Some of the UCIs in the Fund may not be marketable in Belgium. We therefore recommend that Belgian clients check with their investment adviser on how to subscribe to the Fund. Source: Axiom AI | ¹ Analysis calculated on the scope of interest rate instruments; Fixed income securities only.





Our ESG and climate approach

Methodology


Our selection of holdings takes into account the following ESG criteria:

- Exclusion policy: determines the exclusions we make due to proven controversies, and sectoral or thematic restrictions.
- ACRS Axiom Climate Readiness Score: Our proprietary tool devised to analyze the climate readiness and impact of issuers.
- ESG database: ESG performance analysis of the companies and their rating.

Our climate approach

The fund takes into account the climate performance of banks and insurers in the following aspects







Evaluates the processes implemented and tools used to identify, measure and mitigate exposure to climate-related risks, as well as its approach to seizing the opportunities of the energy transition.



Assesses the share of the issuer's investments and/or loans in companies or financial instruments that contribute to the transition. In the case of banks, the implied temperature increase of the corporate loan portfolio is calculated.



ESG Key metrics

Axiom Short Duration Bond Fund

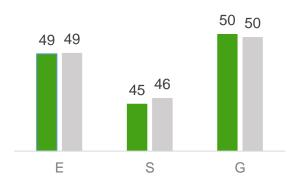
Investment universe

Key metrics

		SHORT ON BOND	Universe		
	Average	Issuer coverage	Average	Issuer coverage	
ACRS	41%	50	42%	76	
°C	2.7	78	2.8	96	
ESG	48	92	49	628	

The ACRS, implied temperature (°C) and ESG scores represent 42%, 65% and 77% of the fund's assets respectively (index & derivatives excluded).

ESG average ratings



Top 5 holdings by ACRS

	ACRS	ESG	ITR
COMMERZBANK AG	53%	54	2.7
AXA SA	52%	81	3.6
STANDARD CHARTERED PLC	51%	46	2.9
BBVA	50%	84	2.7
HAMBURG COMMERCIAL BANK	49%	N/A	2.4

More information on our climate approach is available upon request.

ACRS by pillars

45%46%
42%43%
37%40%

Corporate Climate Risk & Climate engagement Opportunities Contribution

Source: Axiom AI based on data from S&P Market Intelligence, Iceberg datalab, internal research | The estimates presented here cannot be compared to other ESG or climate funds as they are based on a proprietary methodology developed by Axiom AI. Our methodology relies on third-party data from ESG/Climate data providers that may contain inaccurate or incomplete data. In the event of insufficient data, these providers may resort to estimates and approximations using internal methodologies that may be subjective. As we rely on this data for our investment decisions, such uncertainty can negatively impact portfolio performance.





Risk of loss of capital: the sub-funds do not offer any protection or guarantee. As a result, investors may not be able to fully recover their initial investment.

Operational risk: the risk of losses resulting from inadequate or failed internal processes, people, systems or external events. The occurrence of these risks may cause the net asset value of the fund to fall

Currency risk: as some of the assets may be denominated in currencies other than the reference currency, the sub-fund may be affected by changes in exchange controls or in the exchange rates between the reference currency and these other currencies. For this reason, the sub-fund will systematically hedge against this risk. However, a residual risk remains. These exchange rate fluctuations may cause the net asset value of the sub-fund to fall.

Credit risk: this risk arises from the possibility that an issuer of bonds or debt securities may not be able to honour its payment obligations, i.e. the payment of coupons and/or the repayment of capital at maturity. Such a default may result in a decrease in the net asset value of the sub-fund (including total return swaps or DPSs). This also includes the risk of a downgrade of the issuer's credit rating.

Counterparty risk: A sub-fund that invests in OTC derivatives may be exposed to the risk arising from the creditworthiness of its counterparties and their ability to meet the terms of such contracts. The sub-fund may enter into forward contracts, options and swaps, including CDS, or use derivative techniques, which involves the risk that the counterparty may not meet its obligations under each contract.

Exchange rate: Any investment in equities may involve directly or indirectly an exchange rate risk. While the net asset value of the sub-fund is calculated in its reference currency, the performance of an underlying asset or its components denominated in a currency other than the reference currency will also depend on the exchange rate of that currency. Similarly, the currency other than the reference currency in which an asset of the sub-fund is denominated implies a currency risk for the sub-fund.

Liquidity risk: risk arising from the difficulty or impossibility of selling securities held in the portfolio when necessary and at the price at which the portfolio is valued, due to the limited size of the market or insufficient trading volumes on the market where these securities are usually traded. The realisation of this risk may result in a decrease in the net asset value of the sub-fund.

Use of derivatives: If a sub-fund whose performance is linked to an underlying asset frequently invests in derivatives or securities other than the underlying asset, derivative techniques will be used to link the value of the shares to the performance of the underlying asset. While the prudent use of such derivative techniques may be beneficial, derivatives also involve risks which in some cases may be greater than the risks associated with more traditional instruments. Transaction costs may be associated with the use of such derivatives.

Climate/ESG data risk: The Management Company's ESG integration process relies on third party data from climate/ESG data providers. Data providers may apply different models and use different sources of information, which may contain inaccurate, incomplete or unaudited data. In addition, where data is insufficient, data providers may use internal methods to produce subjective estimates and approximations. Similarly, the Management Company conducts qualitative analysis based on self-reported information, which is generally not audited by a third party. As the portfolio manager bases its investment decisions on this data, this uncertainty in data collection may have a negative impact on the performance of the portfolio.